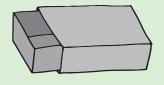
MAKE a mini Suitcase

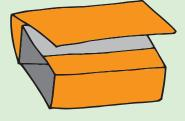






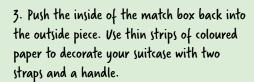
You will need- a matchbox, glue stick, coloured paper.

1. Remove the inside of your match box and cover the outside with coloured paper. Stick down the paper with glue and trim or fold in the edges.



2. Now cover the base and sides of the inside section your matchbox with coloured paper.







4. Decide where about in the world you would like to travel!

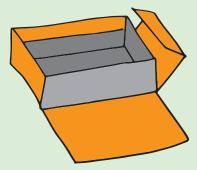
Britten's suitcase

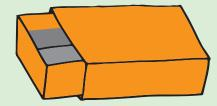
This suitcase belonged to Benjamin Britten and is from the 1930s. Britten used this when he stayed in Paris at the Hotel Suisse in 1934 while touring Europe with his mother. The return journey was Britten's first

by plane.



You can see this at The Red House











MAKE a cardboard tube pirate

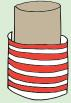


You will need: A cardboard tube - White, brown and black paper - Wool - Scissors - Glue - Coloured pens

1. Draw several stripes on a sheet of paper and colour in.



2. Stick the stripy paper around the bottom half of the tube.



3. Draw a face for your pirate on the upper part of the tube.



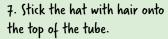
4. Make a beard from the coloured paper and stick to the face.




5. (ut out a pirate's hat.



6. Stick strips of wool under the hat for hair.





In the 17th and 18th centuries, pirates frequently attacked Aldeburgh and its residents. They were called Dunkirkers and they stole many fishing boats from the beach and terrorised the town. As a result, Aldeburgh fisherman had no boats to fish and great poverty hit the town.

You can see this at Aldeburgh Museum







